boyd



2019: THE FUTURE UNFOLDS

THE FUTURE UNFOLDS

FAMILY LEGACY, FUTURE VISION

As we near our upcoming centennial in 2021, we are excited about the new horizon for our family-owned company of designers and makers. As the baton is passed from 3rd generation father to 4th generation son, a modern vision emerges which embraces our history and defines our future.

This future builds upon our legacy which is rooted in quality of design, nobility of materials, progressive engineering, and made-to-order manufacturing. The dedicated craftsmen and women based in California and Colorado use time-honored skills and techniques, turning raw plate stock and tubes into the highest quality lighting in the world. We cut, solder, fabricate, polish, antique, spray, wire and assemble fixtures trusted and embraced since our humble beginnings in 1921.






Operating for decades as a design house allowed our classic catalog to offer a variety of design voices, a diversity of aesthetics, and elaborate designs via partnerships with renowned interior designers and architects. The new Boyd utilizes these partnerships to curate collections of fixtures with cohesive designs, clean lines, and modern technology in order to offer a variety of tools to bring beautiful light to beautiful spaces. What you see on the following pages welcomes you to the new vision of Boyd.

> HANDMADE IN COLORADO www.boydlighting.com

THE FOLDED SERIES

DESIGNER: DEIRDRE JORDAN

Ambient light reveals itself from behind the folds of asymetrical, hand-finished bronze.



LAMPING LED

FINISHES Burnished Bronze and Cloud Pueblo: w 6¹/₂" × H 12" × D 1³/₄" Santa Fe: w 13⁵/₈" × H 7¹/₄" × D 2³/₈" Taos: w 6⁵/₈" × H 12" × L 3"

DIMENSIONS
















THE PLATEAU SERIES

DESIGNER: DEIRDRE JORDAN

Warm, ambient light glows from behind a plateau of bent brass, creating a silhouette.





Can be mounted in two vertical orientations.

LAMPING LED

FINISHES Satin Brass and Satin Nickel DIMENSIONS 6" Round/Square: w 6" × H 6" × D 1¹/8" 10" Round/Square: w 6" × H 6" × D 1¹/4" 14" Round/Square: w 14" × H 14" × D 1¹/4"





LOOP PENDANT

DESIGNER: DEIRDRE JORDAN

A pendant loop of hand-finished brass cradles gently-sloping white cased glass diffusers.

LAMPING LED FINISHES Satin Brass (shown), Antiqued Boyd Brass, Blackened Brass, and Satin Nickel DIMENSIONS 36" Pendant: **w** 4¹/₄" x **H** 5" x **L** 36" 48" Pendant: **w** 4¹/₄" x **H** 5" x **L** 48"





LOOP SINGLE SCONCE

DESIGNER: DEIRDRE JORDAN

A single loop of hand-finished brass cradles gently-sloping white cased glass diffusers.

LOOP DOUBLE SCONCE

DESIGNER: DEIRDRE JORDAN

A loop of hand-finished brass cradle twos gently-sloping white cased glass diffusers that directly echoes the Loop Pendant.



LAMPING LED

FINISHES Satin Brass, Antiqued Boyd Brass (shown), Blackened Brass, and Satin Nickel DIMENSIONS Single Sconce: **w** 4¹/4" х **н** 14" х **D** 3¹/2" LAMPING LED FINISHES Satin Brass (shown), Antiqued Boyd Brass, Blackened Brass, and Satin Nickel

DIMENSIONS Double Sconce: **w** 4¹/4" x **h** 24³/8" x **d** 3¹/2"



BRANCH SCONCE

DESIGNER: DOYLE CROSBY

This swing-arm sconce offers multi-directional illumination with a top arm that rotates 180° and a bottom arm that rotates 90°.



DESIGNER: DOYLE CROSBY

The swing-arm table version of the Branch offers multi-directional illumination with a staionary bottom arm and a top arm that rotates 180°.



LAMPING LED

DIMENSIONS


SCONCE: W $31^3/8" \times H 31^3/8" \times D 1^1/8"$ Pin-Up style sconce coming soon.

FINISHES Satin Brass, Antiqued Boyd Brass (shown), Blackened Brass, and Satin Nickel



LAMPING LED

FINISHES Satin Brass, Antiqued Boyd Brass (shown), Blackened Brass, and Satin Nickel DIMENSIONS **TABLE: W** 26¹/2" × **H** 24⁷/8" × **d** 5"



THE GHOST SERIES

DESIGNER: DOYLE CROSBY







THE GHOST SERIES

DESIGNER: DOYLE CROSBY

In the off position, the Ghost is transparent. Turn it on and the Ghost becomes opaque. When LEDs illuminate the sides of the acrylic diffuser, light reflects up and down. For 50% uplight and 50% downlight, choose the clear acrylic. For 60% uplight and 40% downlight (shown in the Round), choose the micro-etched dot pattern.

LAMPING

DIMENSIONS

LED. Tunable LEDs coming Fall 2019.

FINISHES

Satin Aluminum, Dark Bronze (shown on Round), Black Granite and Cloud (shown on Rectangle)

Rectangle: **w** 25¹/₄" × **H** 1" × **L** 49¹/₄" Round 36": DIA 36" x H 1" Round 48": **DIA** 48" x **H** 1"

DAMP





Attached to a curved, hand-finished aluminum backplate is a cylindrical cased white glass diffuser wrapped with criss-crossing aluminum "straps".



LAMPING LED

DIMENSIONS w 7¹/8" × **h** 20" × **d** 6" FINISHES Blackened Aluminum, Satin Aluminum, Cloud, Dark Bronze (shown), and Gloss White



2019: THE FUTURE UNFOLDS For more information, please visit BOYDLIGHTING.COM



HANDMADE IN COLORADO boydlighting.com